

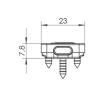
20

46

10

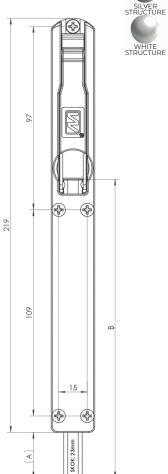
凶

P



BLACK

BROWN

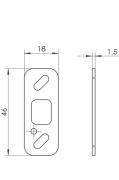


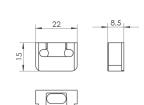
BOLTS	В	А			
WN 25mm	158mm	25mm			
WN2 40mm	173mm	40mm			
WNL2	•	B - 133 mm			
• atypical length as ordered					
SET OF GROMMETS (2 OR 3 PCS.) FOR WNL2 BOLT:					

Set of bolts consists of bolts base, catches and screws.











## OTHER / SURFACE BOLTS

# WSN / WSL



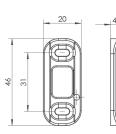
10

Þ

P

1,5



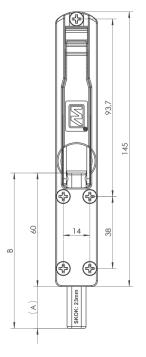


20

18

0





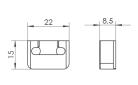
atypical length as ordered

Set of bolts consists of bolts base, catches and screws.









 $\square$ 



SURFACE BOLTS	OTHER
---------------	-------

Ð



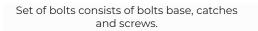
BOLTS	В	L	A
SLIM H145	145mm	58mm	45mm
SLIM H200	200mm	113mm	35mm
SLIM-L H145	145mm	58mm	•
SLIM-L H200	200mm	113mm	•
SLIM-H ATYPICAL	•	H - 87mm	•

SLIM

• atypical length as ordered

X

X

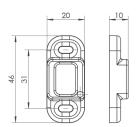


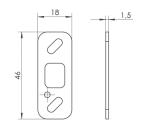
X

X

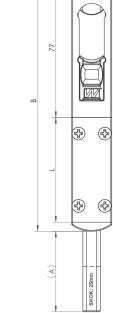












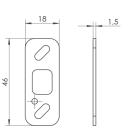
## OTHER / BOLTS FOR EUROGROOVE

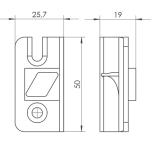
## WW2



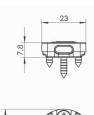


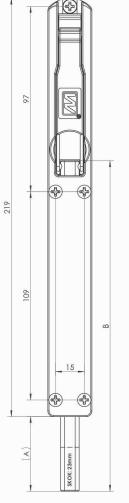
	BOLTS	В	A
	WW2 40mm	173mm	40mm
	WW2  • atypical length as ordered	•	B - 133mm
Set of bolts consists of bolts base, catches and screws.			













## BOLTS FOR EUROGROOVE / OTHER

22

BLACK

BROWN STRUCTURE

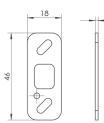
SILVER

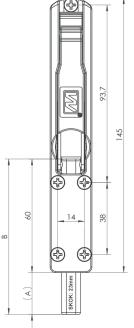
WHITE

#### WSW

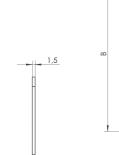


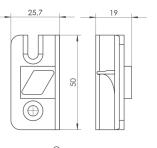















### WL MORTISE




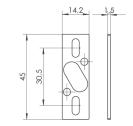




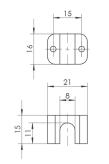
## WL MORTISE BOLT BASE

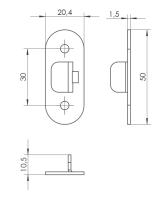
SUPPLEMENTARY ELEMENTS / OTHER













## COMPLETE SET OF CATCH AND SCREWS

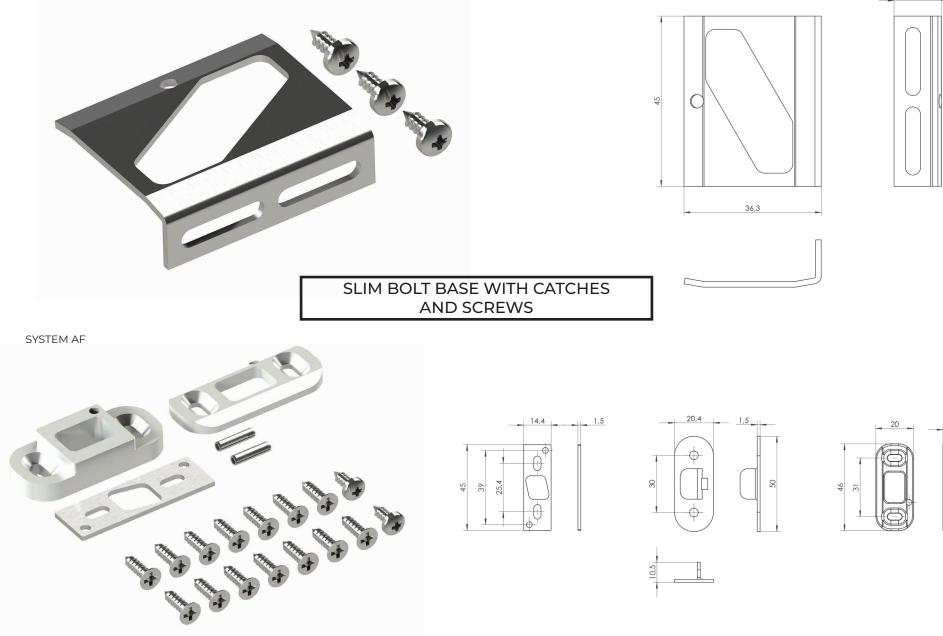




12,5



FOR AF SYSTEMS WN2, WSN, WSW, WW2 BOLTS







A.

## WZD LOWER BOLT CATCH WITH A COVER

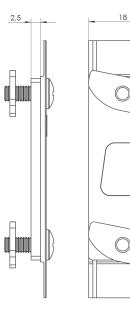
### SUPPLEMENTARY ELEMENTS / OTHER

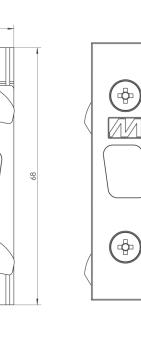
Easy and quick assembly, drilling not required. Just cut out the plastic spacer in the doorstep.

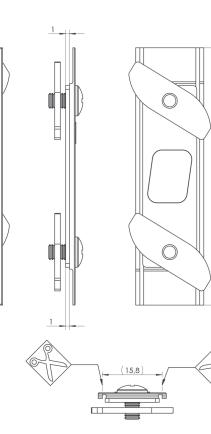


















## OTHER / SUPPLEMENTARY ELEMENTS

#### FLOOR BOLT CATCH





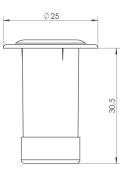






#### FLOOR BOLT CATCH WITH A BALL







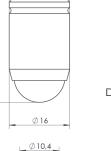
DRILLING IN A FLOOR: Ø16 **J** 32mm











Ø 20

35,3

DRILLING IN A FLOOR: Ø16 **I** 37mm



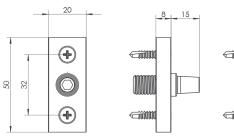


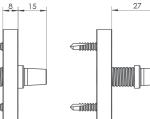


### **BURGLARPROOF PIN WBA**

### SUPPLEMENTARY ELEMENTS / OTHER

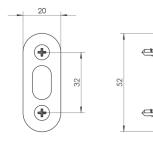






2

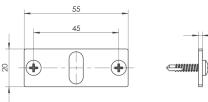




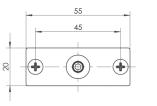


#### FIRE PROTECTION PIN WBP













19,5

<del>\_\_\_\_\_\_</del>

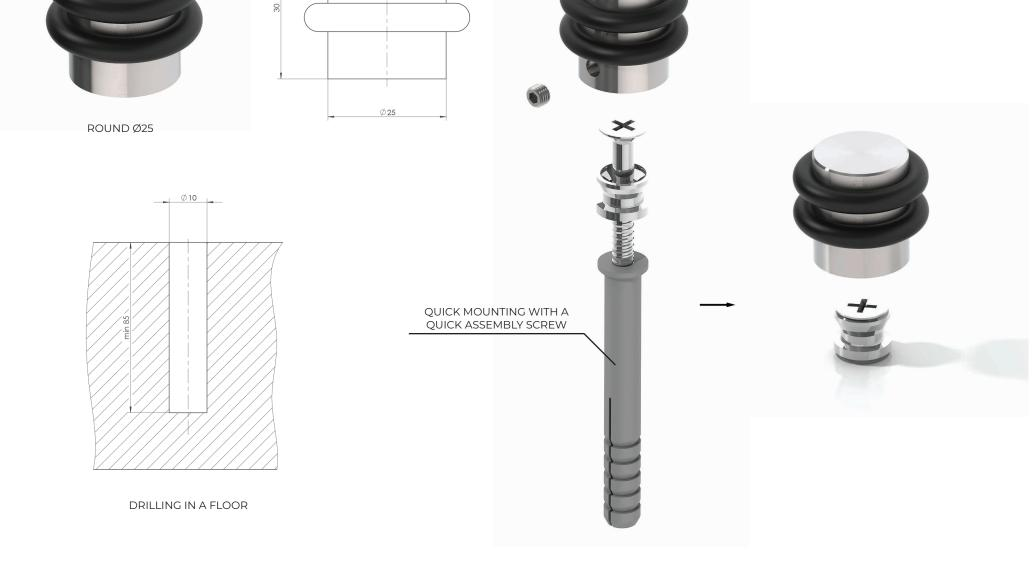
TOOLING IN PROFILE

LEAF

FRAME









**DOORSTOP WST** 



## SUPPLEMENTARY ELEMENTS / OTHER

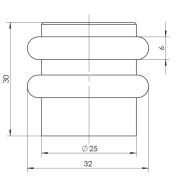


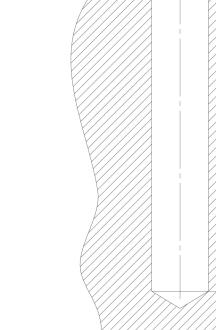


BLACK STRUCTURE



WST03 INOX





**DOORSTOP WST03** 

DRILLING IN A FLOOR

Ø15









INSTALLATION





WST03 BLACK STRUCTURE

# OTHER / SUPPLEMENTARY ELEMENTS

#### **DOORSTOP WST04**



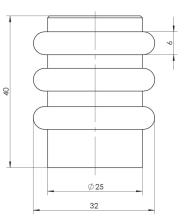
P



BLACK STRUCTURE

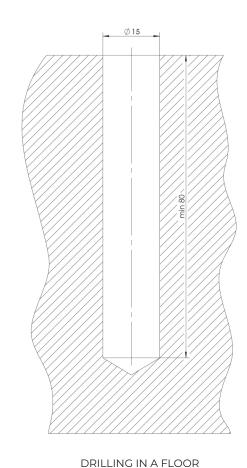


WST04 INOX



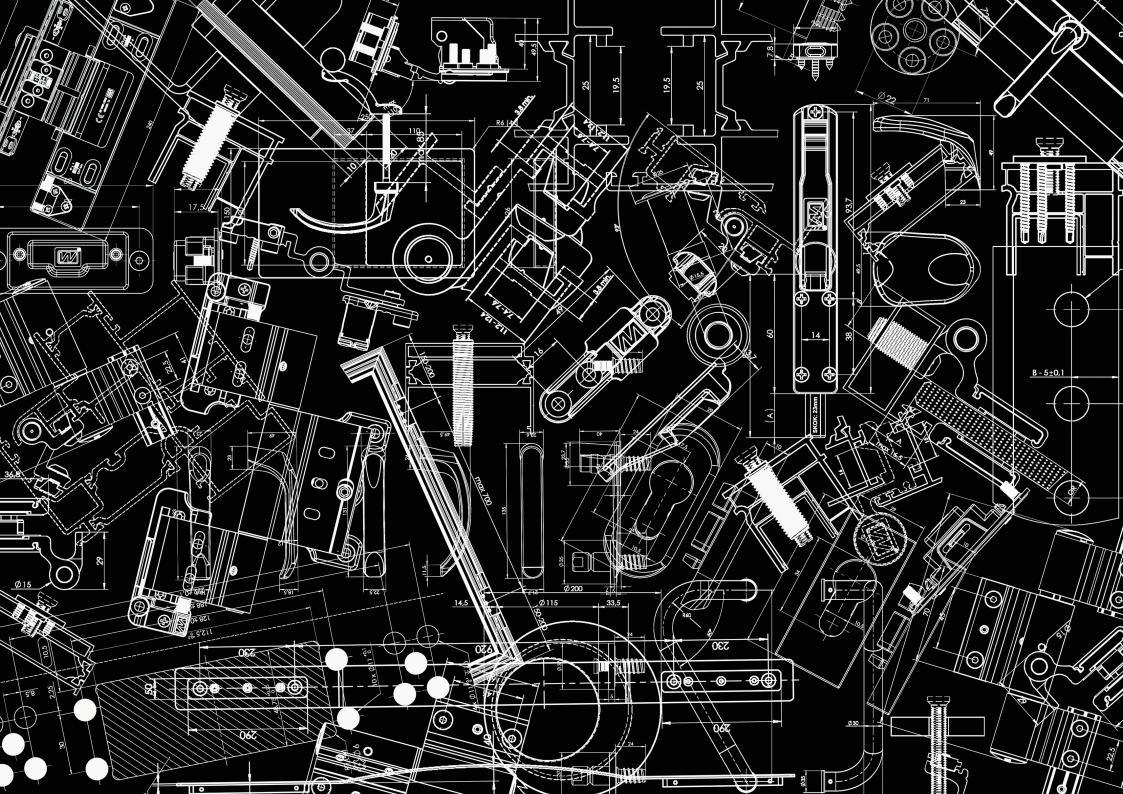


WST04 BLACK STRUCTURE





INSTALLATION



WALA Sp. z o.o. ul. Parkowa 16 43-365 Wilkowice tel. +48 33 82 72 390 wala@wala.pl www.wala.pl

The second

4

C

0

Co

\*

\*

\*